**REV.: A0** 

PAGE 1 OF 10

# **Lithium-ion Rechargeable Specification**

Product name: <u>LiFePO4 battery</u>

Product Item: <u>LiFePO4 38.4V 2.5Ah</u>

Specification Approved	PREPARED	
	CHECKED	
	APPROVED	

### **Revised List**

Version No	Description of Revise	Date	Prepared
A0	New Publish	2024-01-29	Joan Li

## SHENZHEN HIMAX ELECTRONICS CO.,LTD.

Add: Building B, Nantong Avenue NO.5, Tongle Community, Baolong Street,
Longgang Shenzhen China

Tel: 86 (0) 755-25629920 Fax: 86 (0) 755-25629925 www.himaxelectronics.com

**REV.: A0** 

PAGE 2 OF 10

# **Content**

1. ScopeP.3
2. Model
3. Reference standard
4. SpecificationP.3~4
5. PCM Parameter
6. Product Circuit diagram
7. Electrical Performance & test condition
8. Mechanical Performance
9. Cell Safety PerformanceP.7
10. Delivery/Packing/Storage and ShipmentP.7
11. Battery Pack FeatureP.8
12. Period of WarrantyP.9
13. WarningsP.9
14. Battery operation instruction
15. Others P.10

**REV.: A0** 

PAGE 3 OF 10

# 1. Scope

This product specification describes HIMAX's LiFePO<sub>4</sub> battery. Please using the test methods that recommend in this specification. If you have any opinions or advice about the test items and methods, please contact us.

### 2. Model

Model:384-25BP

### 3. Reference standard

The standard reference GB/T18287-2013, UL1642 and CE61960 technology standards compiled.

# 4. Specification

	Item	Rating	Note
	Туре	LiFePO4 Battery	
	Cell Model	IFR26650-25B	
	Nominal Capacity	2.5Ah	Discharge: 0.2C Cut-off Voltage:2.0V
Cell	Minimum Capacity	2.5Ah	Discharge: 0.2C Cut-off Voltage: 2.0V
	Nominal voltage	3.2V	
	Internal Impedance	≤6mΩ	
	Dimension	Max. 26.5x65.6mm	
	Weight	Approx.86g	
	Pack Method	12S1P	
	Nominal Capacity	2.5Ah	Discharge: 0.2C Cut-off Voltage:8.8V
	Minimum Capacity	2.4Ah	Discharge: 0.2C Cut-off Voltage: 8.8V
	Nominal Voltage	38.4V	
Battery	Energy	96Wh	
pack	Charge Voltage	43.2V	
-	Discharge cut-off voltage	8.8V	
	Charge Method	CC/CV	
	Standard Charge Current	0.5A	
	Max. Charge Current	2.5A	5A at 25°C~45°C
	Standard Discharge Current	0.5A	
	Max. Continues Discharge current	40A	



**REV.: A0** 

PAGE 4 OF 10

Cycle Life	2000 times	70% SOH
Internal Impedance	≤80mΩ	
Dimension	MAX172*68*60mm	
Output Wire	Copper sheet	78*6.35*0.5mm*2
Output Connector	/	
Weight	Approx 1.14kg	
Working Temperature Range	Charge: 0°C~45°C Discharge: -20°C~60°C	
Storage Temperature	-10°C~45°C	

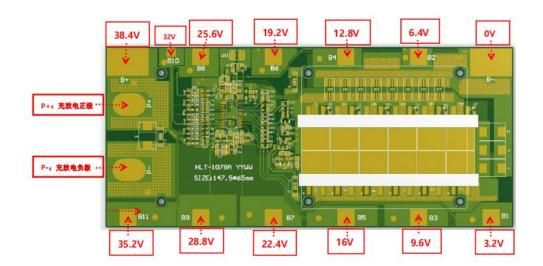
# 5. PCM Parameter

No.		Standard	
1	Ch	arge Current	≤40A
2	Disc	harge Current	≤40A
	Overcharge	Over-Charge Detect Voltage	3.725-3.775 V
3		Over-Charge Delay Time	0.5-1.5\$
		Over-Charge Reset Voltage	3.50-3.60 V
	Over-discharge	Over-Discharge Detect Voltage	2.15-2.25 V
4		Over-Discharge Delay Time	0.5-1.5\$
		Over-Discharge Reset Voltage	2.6-2.7V
		Over-Current Detect Current	96-144 A
5	Over-current	Over-Current Delay Time	0.3-0.7\$
		Reset	Release load
	Short Circuit	Detect Status	External Short Circuit
6		Reset	Release load
7	Resistance	Resistance	

**REV.** : **A0** 

PAGE 5 OF 10

# 6. PCM diagram



### 7. Electrical Performance & test condition

#### 7.1 Standard Test Condition

The battery shall be evaluated within 1 month from the arrival date.

Unless otherwise stated in these specifications, the following test shall be carried out in an ambient temperature of  $20\pm5^{\circ}$ C, relative humidity of  $65\pm20\%$ ,

Discharge capacity when the battery is discharged at 0.5A to 8.8V after being standard charged. Five cycles are permitted for this test. The test shall be terminated at the end of the first cycle which meets the requirement.

#### 7.2 Testing Instrument or Apparatus

### 7.2.1 Dimension Measuring Instrument

The dimension measurement shall be implemented by instruments with equal or more precision scale of 0.01mm specified.

#### 7.2.2 Voltmeter and Ammeter

Voltmeters and ammeters shall be equal or more precision instruments of  $10K\Omega/V$  and  $0.01\Omega$ .

#### 7.2.3 Impedance Meter

Impedance shall be measured by a sinusoidal alternating current method (1kHz LCR meter).

### 7.3 Standard Charge

Standard charge means charging for 10hours using 43.2V/0.5A charger.

#### 7.4 Standard Discharge

Standard discharge means discharging at 0.5A down to 8.8V.

**REV.** : **A0** 

PAGE 6 OF 10

# 7.5 Electrical Performance

Item	Condition	Specification
Open-Circuit Voltage	The open-circuit voltage shall be measured within 24hours after standard charge.	≥39.6V
Battery Capacity  The discharge time at 0.5A shall be measured after standard charge at 20±5°C and rest 30mins.		≥95%
Cycle Life The discharge time on standard discharge shall be measured after 2000 cycles of standard charge and discharge at 20±5°C.		≥70%
Charge(capacity) retention The discharge time at 0.5A shall be measured after standard charge and then storage at 20±5°C for 28days.		≥95%
Temperature Characteristic1	After standard charging at $20\pm5^{\circ}$ C, laying the battery at $55^{\circ}$ C for 2hours, then discharge at 0.5A to 8.8V, record the discharge time.	≥85%
Temperature Characteristic2 After standard charging at $20\pm5^{\circ}$ C, laying the battery at -10°C for 4hours, then discharge at 0.5A to 8.8V, record the discharge time .		≥60%

# 8. Mechanical Performance

Item	Condition	Specification
Crush Test	A battery is to be crushed between two flat surfaces. The force for the crushing is to be applied by a hydraulic ram with a 32mm diameter piston. The crushing is to be continued until a pressure reading of 17.2mmPa is reached on the hydraulic ram, applied force of 13kN. Once the maximum pressure has been obtained it is to be released.	No fire, No explosion
Drop Test	The battery has only two axes of symmetry in which case only two directions shall be tested. The battery is to be dropped from a height of 1 meter twice onto concrete ground.	No explosion, No fire, No smoke
A full-charged battery is to be subjected to simple harmonic motion with an amplitude of 1.6mm total maximum excursion. The frequency is to be varied at the rate of 1 hertz per minute between 10 and 55 hertz. The cell shall be vibrated for 30 minutes per axis o XYZ axes.		No leakage No Fire No explosion

**REV.: A0** 

PAGE 7 OF 10

## 9. Cell Safety Performance

	Item	Condition	Specification
	At 20±5°C, charging battery with constant current 1C to voltage 4V, then with constant voltage 4V till current decline to 0.		No explosion No fire
	Over discharge  At 20±5℃, the cell are fully charged with standard charging method and standby at least 1 hour. The cell should be discharged at a current of 1C for 2.5h.		No explosion No fire No leakage
charging method and standby at least 1hour. Positive and negative terminal connect with wire (maximum load of $50m\Omega$ ) to cause short circuit unt its voltage is lower than 0.1V or cell temperature or			No explosion, No fire The temperature of the surface of the cell are lower than 150℃
Heating Battery is heated in a circulating air oven at a rate of $5\pm2^\circ\!\!\!\!\!\!\!\!\!\!\!\!\!\!\!\!\!\!\!\!\!\!\!\!\!\!\!\!\!\!\!\!\!\!\!\!$		No explosion, No fire	

# 10. Delivery/Packing/Storage and Shipment

- 10.1 Approx. 30-70% charged before delivery, Shipment voltage: 38.4-39.6V.
- 10.2 The battery should be checked the voltage, resistance and the function of protective circuit before shipment.
- 10.3 Packing and Shipping
- 10.3.1 The battery should be transported to the factory assembly, to pay special attention to the packing, in order to avoid transport stress.
- 10.3.2 The battery should be in a half state of charge packaging boxes for transport, in the transport process, prevent severe vibration, shock, extrusion, prevent the sun and rain, should be in automobile, train, ship, airplane and other forms.

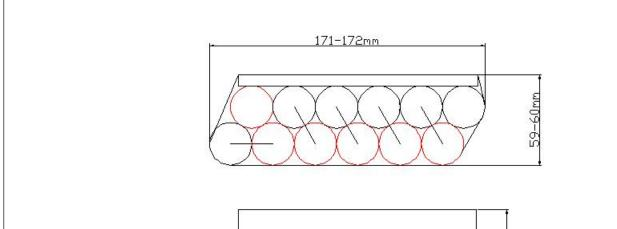
#### 10.4 Abnormal Condition

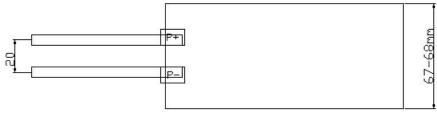
Do not use the battery when it's smell like abnormal cell electrolyte because of transport stress, sag, short circuit or any other.

**REV.: A0** 

PAGE 8 OF 10

# 11. Battery Pack Feature









HMS Model	384-25BP		( <b>¦</b> ) I⊣ii∨	<b>1 —</b> ><
File No.	HLFGB12 02A5-1493		Signature	Date
Revision	A0	Drawn by	Joan Li	2024-1-29

**REV.: A0** 

PAGE 9 OF 10

# 12. Period of Warranty

The period of warranty is one year from the date of shipment. HIMAX guarantees to give a replacement in case of battery with defects proven due to manufacturing process instead of the customer abuse and misuse.

# 13. Warnings

To prevent the possibility of the battery from leaking, heating, fire, Please READ this specification carefully before usage and observe the following precautions:

### © When recharging, use the LiFePO4 battery charger specifically for that purpose.

- ODo not strike battery with any sharp edge parts, such as Ni-tabs, pins and needles.
- O Do not immerse the battery in water and seawater.
- ODo not use and leave the battery near a heat source as fire or heater.
- O Do not reverse the positive and negative terminals.
- O Do not connect the battery to an electrical outlet.
- O Do not discard the battery in fire or heat it.
- © The battery tabs are not so stubborn especially for aluminum tab. Do not bend tab.
- © Do not short-circuit the battery by directly connecting the positive and negative terminal with metal object.
- © Do not transport and store the battery together with metal objects such as necklaces, hairpins etc.
- O Do not knock or throw, trampling battery etc.
- © Do not directly solder the battery and pierce the battery with a nail or other sharp object.
- O Do not split the battery without permission.

### 14. Battery operation instruction

#### 14.1 Charging

Charging current: Do not surpass the biggest charging current which in this specification.

Charging voltage: Do not surpass the highest voltage which in this specification. Charge temperature: The charge temperature is in according to this specification.

#### 14.2 Discharging

Discharge current: Do not surpass the biggest discharge current which in this specification.

Discharging with a higher current may result in the capacity fade and over-heat.

Discharge temperature: The discharge temperature is in according to this specification.

#### 14.3 Over-discharges

After the short time excessively discharges charges immediately cannot affect the use, but the long



**REV.: A0** 

PAGE 10 OF 10

time excessively discharges can cause the battery the performance, battery function losing. The battery long-term has not used, has the possibility to be able to be at because of its automatic flashover characteristic certain excessively discharges the condition, for prevented excessively discharges the occurrence, the battery should maintain the certain electric quantity.

### 14.4 Storing the Batteries

The battery should store in the product specification book stipulation temperature range. If has surpasses above for 3 months the long time storage, suggested you should carry on additional charge to the battery.

14.5 Please do not continuously charge the battery over 8hours.

### 15.Others

- ©The customer is requested to contact HIMAX in advance, if and when the customer needs other applications or operating conditions than those described in this document. Additional experimentation may be required to verify performance and safety under such conditions.
- ©HIMAX will take no responsibility for any accident when the battery is used under other conditions than those described in this Document.
- ©HIMAX will inform, in a written form, the customer of improvement(s) regarding proper use and handing of the battery, if it is deemed necessary.